

MV-CH650-90TM/TC

65 MP CMOS 10 GigE Area Scan Camera









Introduction

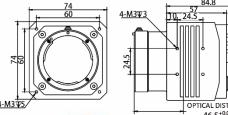
MV-CH650-90TM/TC camera adopts Gpixel GMAX3265 sensor • to provide high-quality image. It uses 10 GigE interface to transmit non-compressed image in real time, and its max. frame • rate can reach 15.5 fps in full resolution.

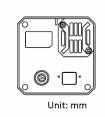
Key Feature

- Resolution of 9344 × 7000, and pixel size of 3.2 μm × 3.2 μm.
- Adopts 10 GigE interface providing max.
 transmission distance of 100 meters without relay.
- Supports auto or manual adjustment for gain, exposure time, and manual adjustment for Look-Up Table (LUT), Gamma correction, etc.
- Compatible with GigE Vision Protocol V2.0,
 GenlCam Standard, and third-party software based on protocols.

Dimension

F-mount with fan:





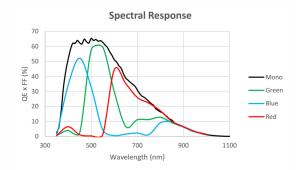
Available Model

- M58-mount with fan, mono: MV-CH650-90TM-M58S-NF
- F-mount with fan, mono: MV-CH650-90TM-F-NF
- M58-mount with fan, color: MV-CH650-90TC-M58S-NF
- F-mount with fan, color: MV-CH650-90TC-F-NF

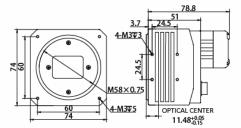
Applicable Industry

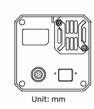
PCB AOI, FPD, railway related applications, PV, etc.

Sensor Quantum Efficiency



M58-mount with fan:









Model	MV-CH650-90TM	MV-CH650-90TC
Camera		
Sensor type	CMOS, global shutter	
Sensor model	Gpixel GMAX3265	
Pixel size	3.2 μm × 3.2 μm	
Sensor size	29.9 mm × 22.4 mm	
Resolution	9344 × 7000	
Max. frame rate	15.5 fps @9344 × 7000	
Dynamic range	66 dB	
SNR	40 dB	
Gain	1.25X to 6X	
Exposure time	15 μs to 10 sec	
Exposure mode	Off/Once/Continuous exposure mode	
Mono/color	Mono	Color
Pixel format	Mono 8/10/10p/12/12p	Mono 8/10/12, Bayer 8/10/10p/12/12p,
		YUV422 8, YUV422_8_YUYV, RGB 8, BGR 8
Binning	Supports 1 × 1, 1 × 2, 1 × 4, 2 × 1, 2 × 2, 2 × 4, 4 × 1, 4 × 2, 4 × 4	
Decimation	Supports 1 × 1, 1 × 2, 1 × 4, 2 × 1, 2 × 2, 2 × 4, 4 × 1, 4 × 2, 4 × 4	
Reverse image	Supports horizontal and vertical reverse image output	
Electrical feature		
Data interface	10 Gigabit Ethernet, compatible with Gigabit Ethernet	
Digital I/O	12-pin Hirose connector provides power and I/O, including opto-isolated input × 1 (Line 0),	
	opto-isolated output \times 1 (Line 1), bi-directional non-isolated I/O \times 1 (Line 2), and RS-232 \times 1	
Power supply	9 VDC to 24 VDC	
Power consumption	Typ. 11 W@12 VDC	Typ. 12 W@12 VDC
Mechanical		
Lens mount	M58-mount, optical back focal length 11.48 mm (0.5")	
	F-mount, optical back focal length 46.5 mm (1.8")	
Dimension	M58-mount with fan: 74 mm × 74 mm × 78.8 mm (2.9" × 2.9" × 3.1")	
	F-mount with fan: 74 mm × 74 mm × 84.8 mm (2.9" × 2.9" × 3.3")	
Weight	M58-mount with fan: approx. 550 g (1.2 lb.)	
	F-mount with fan: approx. 600 g (1.3 lb.)	
Ingress protection	IP40 (under proper lens installation and wiring)	
Temperature	Working temperature: 0 °C to 50 °C (32 °F to 122 °F)	
	Storage temperature: -30 °C to 70 °C (-22 °F to 158 °F)	
Humidity	20% to 95% RH, non-condensing	
General Company of the Company of th		
Client software	MVS or third-party software meeting with GigE Vision Protocol	
Operating system	32/64-bit Windows XP/7/10	
Compatibility	GigE Vision V2.0, GenlCam	
Certification	CE, FCC, RoHS, KC	



Hangzhou Hikrobot Technology Co.,Ltd. No.399 Danfeng Road, Binjiang District,Hangzhou 310051 , China. en.hikrobotics.com

MaxxVision®

Sigmaringer Str. 121 70567 Stuttgart Tel.: 0711 997 996 3 www.maxxvision.com